

ELEVATION A

# 43-01

ELEVATION A | 2,563 SQ.FT. + 1000 SQ.FT. FINISHED BASEMENT | 4 BEDROOMS | 3.5 BATHROOMS ELEVATION B | 2,563 SQ.FT. + 1000 SQ.FT. FINISHED BASEMENT | 4 BEDROOMS | 3.5 BATHROOMS ELEVATION C | 2,558 SQ.FT. + 1000 SQ.FT. FINISHED BASEMENT | 4 BEDROOMS | 3.5 BATHROOMS

## **ELEVATION B**



## ELEVATION C

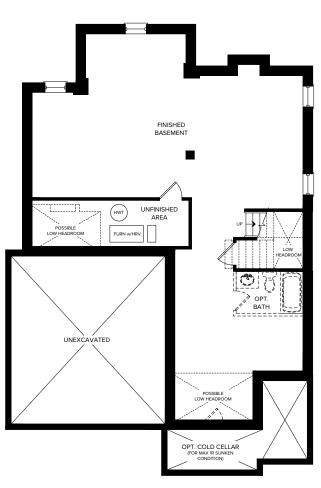


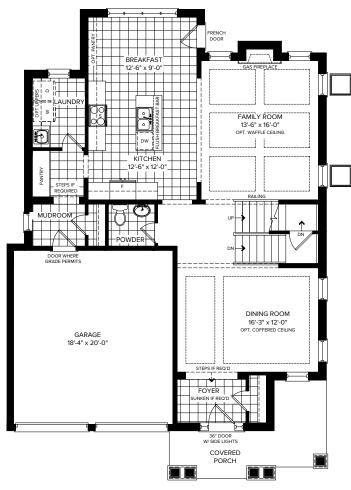
24 | 16 MILE CREEK A NATURAL CONNECTION 25

## FINISHED BASEMENT ELEVATION A

## GROUND FLOOR ELEVATION A

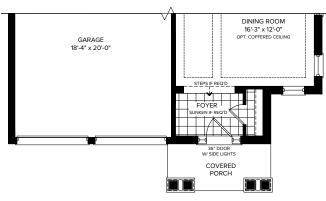
SECOND FLOOR ELEVATION A





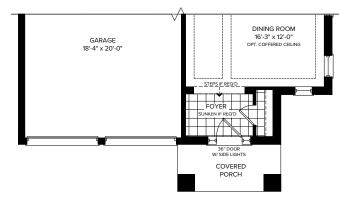
PARTIAL FINISHED BASEMENT ELEVATION B

PARTIAL GROUND FLOOR ELEVATION B



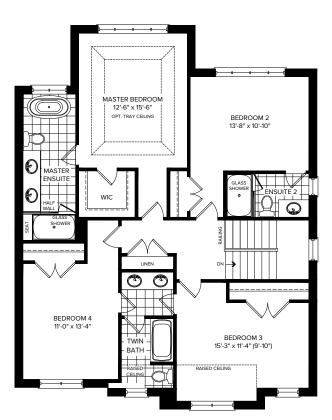
PARTIAL FINISHED BASEMENT ELEVATION C

PARTIAL GROUND FLOOR ELEVATION C

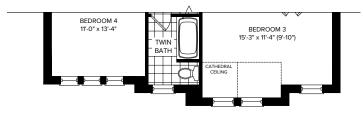


# 43-01

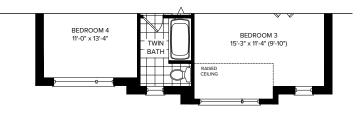
ELEVATION A | 2,563 SQ.FT. + 1000 SQ.FT. FINISHED BASEMENT | 4 BEDROOMS | 3.5 BATHROOMS ELEVATION B | 2,563 SQ.FT. + 1000 SQ.FT. FINISHED BASEMENT | 4 BEDROOMS | 3.5 BATHROOMS ELEVATION C | 2,558 SQ.FT. + 1000 SQ.FT. FINISHED BASEMENT | 4 BEDROOMS | 3.5 BATHROOMS



## PARTIAL SECOND FLOOR ELEVATION B



## PARTIAL SECOND FLOOR ELEVATION C



Plan is not to scale and all illustrations are artist concept only. Dimensions, specifications, layouts and materials are approximate only and are subject to change without notice. Tile patterns may vary. Window size and location may vary. Actual usable floor space may vary from stated floor area. Bulkheads required for mechanical purposes such as kitchen and washroom exhausts and heating and cooling ducts have not been indicated. Balcony location(s) and sizes vary per floor. Furniture and islands shown are displayed for illustration purposes only and are not included in the sale price. Suites are sold unfurnished. E.&O.E.

43' SINGLE DETACHED | 27 26 | 16 MILE CREEK A NATURAL CONNECTION