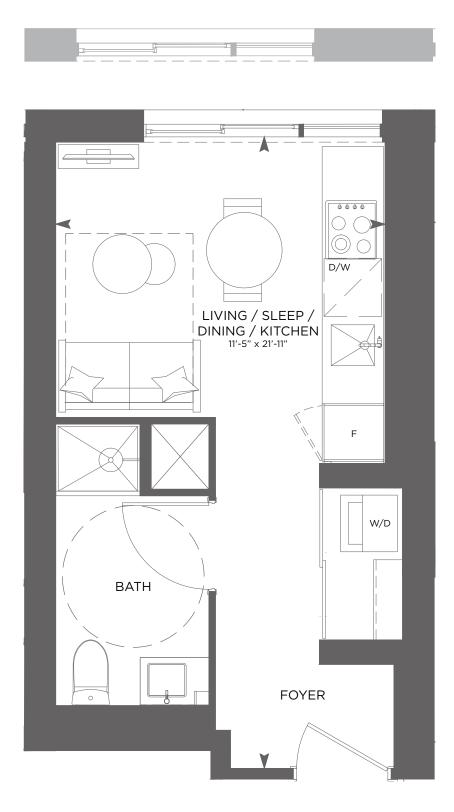


CHURCH 293 293 SQ. FT. | STUDIO



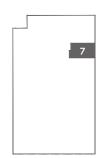




FLOORS: 7TH - 8TH



FLOORS: 9TH - 10TH



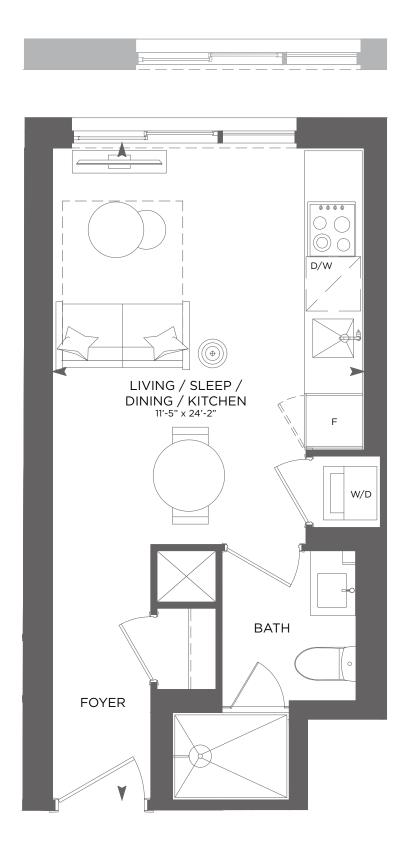
FLOORS: IITH - PH

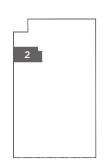


ALL PRICES. FIGURES, SIZES, SPECIFICATIONS AND INFORMATION ARE SUBJECT TO CHANGE WITHOUT NOTICE. E. & O.E. ALL AREAS AND STATED DIMENSIONS ARE APPROXIMATE. ACTUAL USABLE FLOOR SPACE, LIVING AREA AND SOUARE FOOTAGE MAY VARY FROM STATED FLOOR AREA. ALL ILLUSTRATIONS ARE ARTIST'S CONCEPT ONLY. ACTUAL UNIT AND BALCONY AND/OR TERRACE AND/OR TERRACE AND/OR TATED FLOOR AREA. ALL ILLUSTRATIONS ARE ARTIST'S CONCEPT ONLY. ACTUAL UNIT AND BALCONY AND/OR TERRACE AND/OR TERRACE AND/OR TERRACES AND/OR TERRACES AND/OR TERRACES AND/OR TERRACES AND/OR TOTION, IF ANY, MAY IMPACT THE VIEW/SIGHTLINES FROM THE UNIT. EXTERIOR BUILDION ELEMENTS MAY BE VISIBLE FROM WITHIN UNIT, INCLUDING BUT NOT LIMITED TO FRIT PATTERNING, MULLION/METAL FARLE NACES AND/OR TERRACES AND/OR TO TIME OF OF WINDOWS AND AND AUXLES, VIEW/SIGHTLINES FROM THE UNIL EXTERIOR BUILDIONG ELEMENTS MAY BE VISIBLE FROM WITHIN UNIT, INCLUDING BUT NOT LIMITED TO FRIT PATTERNING, MULLION/METAL FARLE NACES AND/OR TO THE VISIAL TEATMENTS. THE LOCATION, SIZE AND TYPE OF WINDOWS AND WALLS, WE REMINST INCLUDING FRIT PATTERNING, MULLION/METAL FARLE PLACEMENT OR OTHE VISIAL TEATMENTS. THAN TO ATTERNING, MULLION/METAL FARLE PLACEMENT OR OTHE VISIAL TEATMENTS AND VARES. WITHOUT NOTICE. ACTUAL WINDOW AND WALL BARLE PLACEMENT OR OTHE VISIAL TEATMENTS. MAY VARY WITHOUT NOTICE. ACTUAL WINDOW AND WALL BARLES FROM THE CONDITIONS SHOWN ON THE PLAN PRESENTED AND MERSING FROM THE UNILING FOR THE UNIT MAY DIFFER FROM THE CONDITIONS SHOWN ON THE PLAN PRESENTED AND AVESULT TO ATTERNING. MULLION/METAL FARLE PLACEMENT OR OTHE VISIAL TEATMENTS MAY VARY FOR STATED FLOED OS NOT INCLUDE ANY FURNITURE ALL RIGHTS RESERVED. UNITS MAY INCLUDE BULKHEADS AND/OR COLUMNS. THE PURCHASE PRICE DOES NOT INCLUDE ANY FURNITURE ALL RIGHTS RESERVED.

CHURCH 318 318 SQ. FT. | STUDIO







FLOORS: IITH - PH

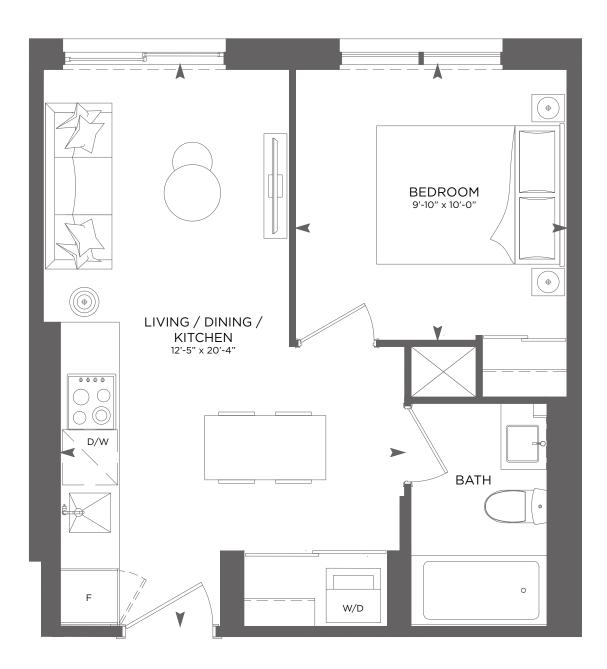
N

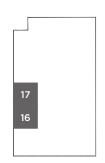
ALL PRICES. FIGURES, SIZES, SPECIFICATIONS AND INFORMATION ARE SUBJECT TO CHANGE WITHOUT NOTICE. E. & O. E. ALL AREAS AND STATED DIMENSIONS ARE APPROXIMATE. ACTUAL USABLE FLOOR SPACE, LIVING AREA AND SQUARE FOOTAGE MAY VARY FROM STATED FLOOR AREA ALL AREAS AND STATED FLOOR AREA ALL ILUSTRATIONS ARE ARTIST'S CONCEPT ONLY. ACTUAL UNIT AND BALCONY AND/OR TERRACE AND/OR PATIO, IF ANY, MAY BE A REVERSE MIRROR IMAGE OF THE PLAN PRESENTED. THE PLAN PRESENTED DOES NOT REPRESENT THE ORIENTATION OF THE ACTUAL UNIT. BALCONIES AND/OR TERRACES AND/OR TERRACES AND/OR PATIOS, IF ANY, MAY IMPACT THE VIEW/SIGHTLINES FROM THE UNIT. EXTERIOR BUILDONG ELEMENTS MAY BE VISIBLE FROM WITHIN UNIT, INCLUDING BUT NOT LIMITED TO FRIT PATTERNING, MULLION/METAL PARLE ALCEMENTS MY EVISIBLE FROM THE UNIT. BALCONY AND/OR TERRACES AND/OR TO TIMITED TO FOW INDOWS AND MULLS. WELEMENTS (INCLUDING FRIT PATTERNING, MULLION/METAL PARLE ALCEMENTS MY VARY AND VARY FROM STATED FLOOR AREA ALL STREAMENTS. THE LOCATION, SIZE AND TYPE OF WINDOWS AND MULLS AND WELEMENTS INCLUDING FRIT PATTERNING, MULLION/METAL PARLE ALCEMENT OR OTHE VISUAL TREATMENTS. THE LOCATION, SIZE AND TYPE OF WINDOWS AND MULLS AND THE TERRING AND VALES. AND TAKES AND MULLS, WELEMENTS (INCLUDING FRIT PATTERNING, MULLION/METAL PARLE PLACEMENT OR OTHE VISUAL TREATMENTS. THE VARY AND VALES AND TO THE TERRING. MULION/METAL PARLE PLACEMENT OR OTHE VISUAL TREATMENTS AND YARY WITHOUT NOTICE. ACTUAL WINDOW AND WALL REATMENTS. THE VARY AND EXTERIOR BUILDING ELEMENTS MAY VARY AND VALES. ACTUAL WINDOW AND WALL REATMENTS. THE VARY AND EXTERIOR BUILDING FOR THE UNIT AND TOTICE TO THE VISUAL TREATMENTS. THE VARY AND VARY AND WALL REATMENTS. THE VARY AND EXTERIOR BUILDING ELEMENTS MAY VARY WITHOUT NOTICE. ACTUAL WINDOW AND WALL REATMENTS. THE VARY AND EXTERIOR BUILDING ELEMENTS MAY VARY AND WALLS. ACTUAL WINDOW AND WALL REATMENTS. THE VARY AND EXTERNOR BUILDING ELEMENTS AND YARY BUILDING FOR THE UNIT AND FORTER BUILDING ELEMENTS. THE VARY AND AND YALL REATMENTS AND YARY BUILDING ELEMENTS AND YARY AND



CHURCH 426 426 SQ. FT. | 1 BEDROOM







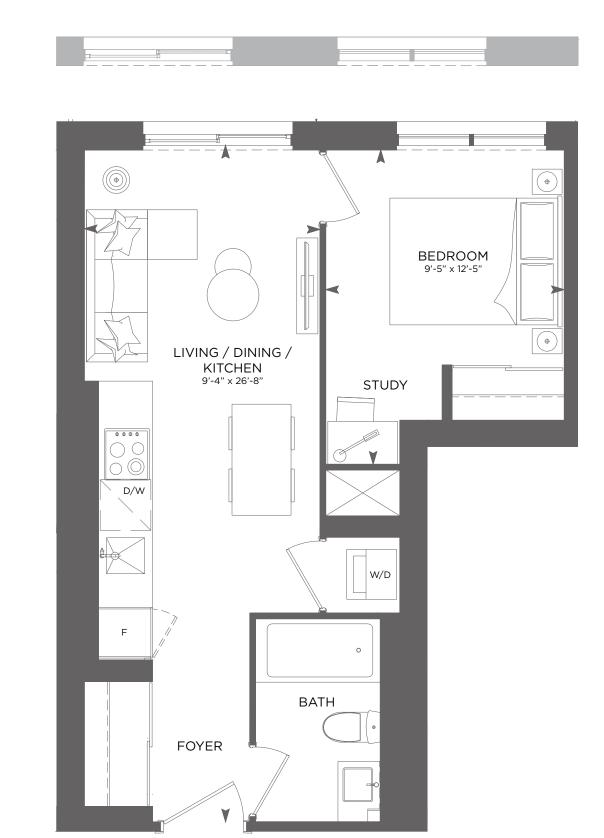
FLOORS: IITH - PH

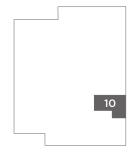


ALL PRICES. FIGURES, SIZES, SPECIFICATIONS AND INFORMATION ARE SUBJECT TO CHANGE WITHOUT NOTICE. E. & O. E. ALL AREAS AND STATED DIMENSIONS ARE APPROXIMATE. ACTUAL USABLE FLOOR SPACE, LIVING AREA AND SQUARE FOOTAGE MAY VARY FROM STATED FLOOR AREA ALL AREAS AND STATED FLOOR AREA ALL ILUSTRATIONS ARE ARTIST'S CONCEPT ONLY. ACTUAL UNIT AND BALCONY AND/OR TERRACE AND/OR PATIO, IF ANY, MAY BE A REVERSE MIRROR IMAGE OF THE PLAN PRESENTED. THE PLAN PRESENTED DOES NOT REPRESENT THE ORIENTATION OF THE ACTUAL UNIT. BALCONIES AND/OR TERRACES AND/OR TERRACES AND/OR PATIOS, IF ANY, MAY IMPACT THE VIEW/SIGHTLINES FROM THE UNIT. EXTERIOR BUILDONG ELEMENTS MAY BE VISIBLE FROM WITHIN UNIT, INCLUDING BUT NOT LIMITED TO FRIT PATTERNING, MULLION/METAL PARLE ALCEMENTS MY EVISIBLE FROM THE UNIT. BALCONY AND/OR TERRACES AND/OR TO TIMITED TO FOW INDOWS AND MULLS. WELEMENTS (INCLUDING FRIT PATTERNING, MULLION/METAL PARLE ALCEMENTS MY VARY AND VARY FROM STATED FLOOR AREA ALL STREAMENTS. THE LOCATION, SIZE AND TYPE OF WINDOWS AND MULLS AND WELEMENTS INCLUDING FRIT PATTERNING, MULLION/METAL PARLE ALCEMENT OR OTHE VISUAL TREATMENTS. THE LOCATION, SIZE AND TYPE OF WINDOWS AND MULLS AND THE TERRING AND VALES. AND TAKES AND MULLS, WELEMENTS (INCLUDING FRIT PATTERNING, MULLION/METAL PARLE PLACEMENT OR OTHE VISUAL TREATMENTS. THE VARY AND VALES AND TO THE TERRING. MULION/METAL PARLE PLACEMENT OR OTHE VISUAL TREATMENTS AND YARY WITHOUT NOTICE. ACTUAL WINDOW AND WALL REATMENTS. THE VARY AND EXTERIOR BUILDING ELEMENTS MAY VARY AND VALES. ACTUAL WINDOW AND WALL REATMENTS. THE VARY AND EXTERIOR BUILDING FOR THE UNIT AND TOTICE TO THE VISUAL TREATMENTS. THE VARY AND VARY AND WALL REATMENTS. THE VARY AND EXTERIOR BUILDING ELEMENTS MAY VARY WITHOUT NOTICE. ACTUAL WINDOW AND WALL REATMENTS. THE VARY AND EXTERIOR BUILDING ELEMENTS MAY VARY AND WALLS. ACTUAL WINDOW AND WALL REATMENTS. THE VARY AND EXTERNOR BUILDING ELEMENTS AND YARY BUILDING FOR THE UNIT AND FORTER BUILDING ELEMENTS. THE VARY AND AND YALL REATMENTS AND YARY BUILDING ELEMENTS AND YARY AND

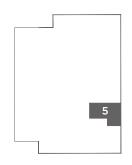
CHURCH 455 455 SQ. FT. | 1 BEDROOM








FLOORS: 7TH - 8TH



FLOORS: 9TH - 10TH

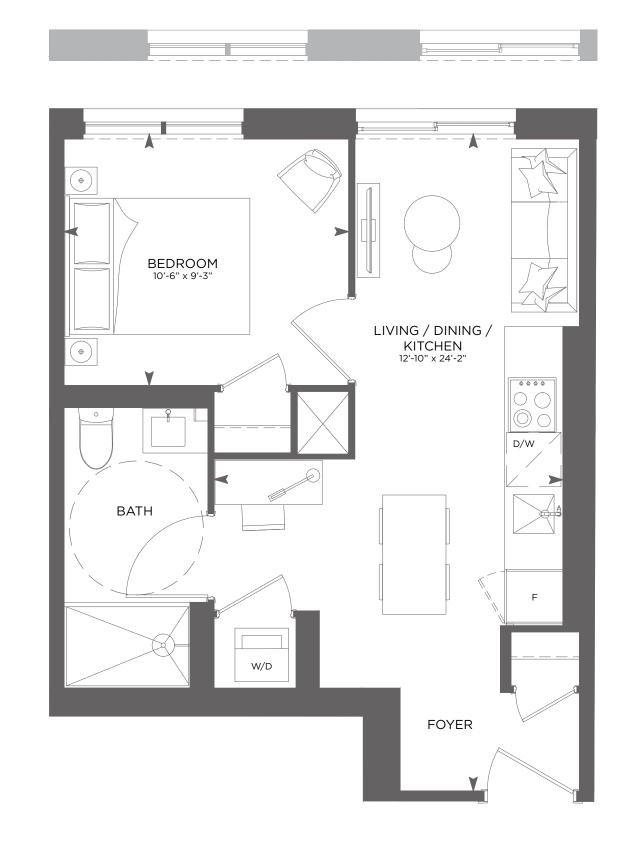


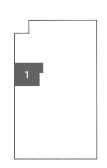
FLOORS: IITH - PH

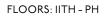




CHURCH 469 469 SQ. FT. | 1 BEDROOM





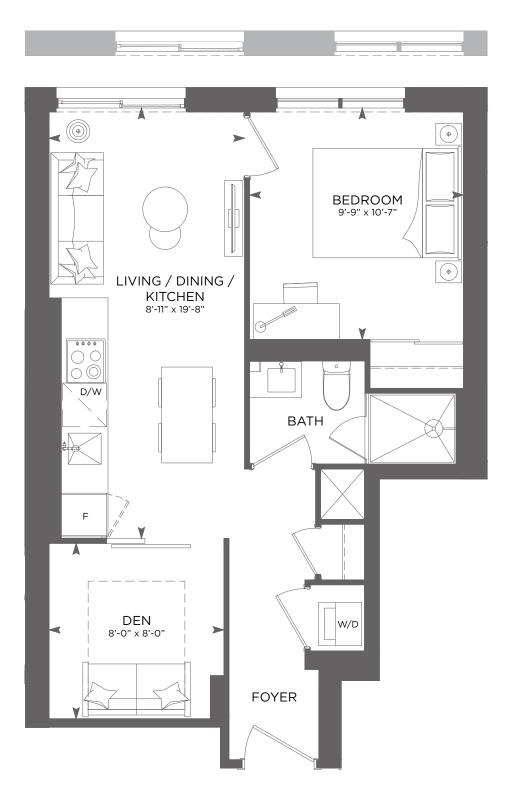





ALL PRICES. FIGURES, SIZES, SPECIFICATIONS AND INFORMATION ARE SUBJECT TO CHANGE WITHOUT NOTICE. E. & O.E. ALL AREAS AND STATED DIMENSIONS ARE APPROXIMATE. ACTUAL USABLE FLOOR SPACE, LIVING AREA AND SOUARE FOOTAGE MAY VARY FROM STATED FLOOR AREA. ALL ILLUSTRATIONS ARE ARTIST'S CONCEPT ONLY. ACTUAL UNIT AND BALCONY AND/OR TERRACE AND/OR TERRACE AND/OR TATED FLOOR AREA. ALL ILLUSTRATIONS ARE ARTIST'S CONCEPT ONLY. ACTUAL UNIT AND BALCONY AND/OR TERRACE AND/OR TERRACE AND/OR TERRACES AND/OR TERRACES AND/OR TERRACES AND/OR TERRACES AND/OR TOTION, IF ANY, MAY IMPACT THE VIEW/SIGHTLINES FROM THE UNIT. EXTERIOR BUILDION ELEMENTS MAY BE VISIBLE FROM WITHIN UNIT, INCLUDING BUT NOT LIMITED TO FRIT PATTERNING, MULLION/METAL FARLE NACES AND/OR TERRACES AND/OR TO TIME OF OF WINDOWS AND AND AUXLES, VIEW/SIGHTLINES FROM THE UNIL EXTERIOR BUILDIONG ELEMENTS MAY BE VISIBLE FROM WITHIN UNIT, INCLUDING BUT NOT LIMITED TO FRIT PATTERNING, MULLION/METAL FARLE NACES AND/OR TO THE VISIAL TEATMENTS. THE LOCATION, SIZE AND TYPE OF WINDOWS AND WALLS, WE REMINST INCLUDING FRIT PATTERNING, MULLION/METAL FARLE PLACEMENT OR OTHE VISIAL TEATMENTS. THAN TO ATTERNING, MULLION/METAL FARLE PLACEMENT OR OTHE VISIAL TEATMENTS AND VARES. WITHOUT NOTICE. ACTUAL WINDOW AND WALL BARLE PLACEMENT OR OTHE VISIAL TEATMENTS. MAY VARY WITHOUT NOTICE. ACTUAL WINDOW AND WALL BARLES FROM THE CONDITIONS SHOWN ON THE PLAN PRESENTED AND MERSING FROM THE UNILING FOR THE UNIT MAY DIFFER FROM THE CONDITIONS SHOWN ON THE PLAN PRESENTED AND AVESULT TO ATTERNING. MULLION/METAL FARLE PLACEMENT OR OTHE VISIAL TEATMENTS MAY VARY FOR STATED FLOED OS NOT INCLUDE ANY FURNITURE ALL RIGHTS RESERVED. UNITS MAY INCLUDE BULKHEADS AND/OR COLUMNS. THE PURCHASE PRICE DOES NOT INCLUDE ANY FURNITURE ALL RIGHTS RESERVED.

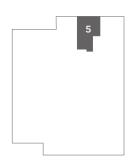
CHURCH 532 532 SQ. FT. | 1 BEDROOM + DEN








FLOORS: 6TH



FLOORS: 7TH - 8TH



FLOORS: IITH - PH



ALL PRICES. FIGURES, SIZES, SPECIFICATIONS AND INFORMATION ARE SUBJECT TO CHANGE WITHOUT NOTICE. E. & O. E. ALL AREAS AND STATED DIMENSIONS ARE APPROXIMATE. ACTUAL USABLE FLOOR SPACE, LIVING AREA AND SQUARE FOOTAGE MAY VARY FROM STATED FLOOR AREA ALL AREAS AND STATED FLOOR AREA ALL ILUSTRATIONS ARE ARTIST'S CONCEPT ONLY. ACTUAL UNIT AND BALCONY AND/OR TERRACE AND/OR PATIO, IF ANY, MAY BE A REVERSE MIRROR IMAGE OF THE PLAN PRESENTED. THE PLAN PRESENTED DOES NOT REPRESENT THE ORIENTATION OF THE ACTUAL UNIT. BALCONIES AND/OR TERRACES AND/OR TERRACES AND/OR PATIOS, IF ANY, MAY IMPACT THE VIEW/SIGHTLINES FROM THE UNIT. EXTERIOR BUILDONG ELEMENTS MAY BE VISIBLE FROM WITHIN UNIT, INCLUDING BUT NOT LIMITED TO FRIT PATTERNING, MULLION/METAL PARLE ALCEMENTS MY EVISIBLE FROM THE UNIT. BALCONY AND/OR TERRACES AND/OR TO TIMITED TO FOW INDOWS AND MULLS. WELEMENTS (INCLUDING FRIT PATTERNING, MULLION/METAL PARLE ALCEMENTS MY VARY AND VARY FROM STATED FLOOR AREA ALL STREAMENTS. THE LOCATION, SIZE AND TYPE OF WINDOWS AND MULLS AND WELEMENTS INCLUDING FRIT PATTERNING, MULLION/METAL PARLE ALCEMENT OR OTHE VISUAL TREATMENTS. THE LOCATION, SIZE AND TYPE OF WINDOWS AND MULLS AND THE TERRING AND VALES. AND TAKES AND MULLS, WELEMENTS (INCLUDING FRIT PATTERNING, MULLION/METAL PARLE PLACEMENT OR OTHE VISUAL TREATMENTS. THE VARY AND VALES AND TO THE TERRING. MULION/METAL PARLE PLACEMENT OR OTHE VISUAL TREATMENTS AND YARY WITHOUT NOTICE. ACTUAL WINDOW AND WALL REATMENTS. THE VARY AND EXTERIOR BUILDING ELEMENTS MAY VARY AND VALES. ACTUAL WINDOW AND WALL REATMENTS. THE VARY AND EXTERIOR BUILDING FOR THE UNIT AND TOTICE TO THE VISUAL TREATMENTS. THE VARY AND VARY AND WALL REATMENTS. THE VARY AND EXTERIOR BUILDING ELEMENTS MAY VARY WITHOUT NOTICE. ACTUAL WINDOW AND WALL REATMENTS. THE VARY AND EXTERIOR BUILDING ELEMENTS MAY VARY AND WALLS. ACTUAL WINDOW AND WALL REATMENTS. THE VARY AND EXTERNOR BUILDING ELEMENTS AND YARY BUILDING FOR THE UNIT AND FORTER BUILDING ELEMENTS. THE VARY AND AND YALL REATMENTS AND YARY BUILDING ELEMENTS AND YARY AND

CHURCH 587 587 SQ. FT. | 1 BEDROOM + DEN





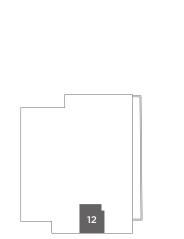
FLOORS: IITH - PH

N


ALL PRICES, FIGURES, SIZES, SPECIFICATIONS AND INFORMATION ARE SUBJECT TO CHANGE WITHOUT NOTICE. E. & O.E. ALL AREAS AND STATED DIMENSIONS ARE APPROXIMATE. ACTUAL USALE FLOOR SPACE, LIVING AREA AND SQUARE FOOTAGE MAY VARY FROM STATED FLOOR AREA. ALL LRICES, FIGURES, SIZES, SPECIFICATIONS AND INFORMATION ARE SUBJECT TO CHANGE WITHOUT NOTICE. E. & O.E. ALL AREAS AND STATED DIMENSIONS ARE APPROXIMATE. ACTUAL USALE FLOOR SPACE, LIVING AREA AND SQUARE FOOTAGE MAY VARY FROM STATED FLOOR AREA. ALL LRICES, SPECIFICATIONS ARE ARTIST'S CONCEPT ONLY. ACTUAL UNIT AND BALCONY AND/OR TERRACE AND/OR TERRACE AND/OR TERRACE AND/OR TERRACE AND/OR TERRACES AND/OR TO TIME STRUCES, SAUGOR PATIO, IF ANY, MAY BE A REVERSE MIRROR IMAGE OF THE PLAN PRESENTED. THE PLAN PRESENTED DOES NOT REPRESENT THE ORIENTATION OF THE ACTUAL UNIT. BALCONIES AND/OR TERRACES AND/OR TOTAIDS, IF ANY, MAY IMPACT THE VIEW/SIGHTLINES FROM THE UNIT. EXTERIOR BUILDOR BUENTS MONTH AND THE ACTUAL UNIT. BALCONIES AND/OR TERRACES AND/OR TOT INITED TO FRIT PATTERNING, MULLION/METAL FARE VISUAL TREATMENTS. THE LOCATION, SIZE AND TYPE OF WINDOWS AND WALLS, WE RELEMING THE TERRING, MULLION/METAL FARE PLACEMENT OR OTHER VISUAL TREATMENTS MAY VARY AND VARE INTENDING FURTION AND WALLS AND THE TERRING, MULLION/METAL FARE PLACEMENT OR OTHER VISUAL TREATMENTS MAY VARY AND VARE AND WALLS, WE RELEMING TO A DIFTER INSULAND TREATMENTS MAY VARY AND VARE AND WALLS, WE RELEMING TO A DIFTER INSULAND TREATMENTS MAY VARY AND VARE AND WALLS, WE RELEMING TO AND WALL AND THE ACTUAL WINDOW AND WALL REAL THEORYS AND THE VISUAL TREATMENTS MAY VARY AND WALLS, WE RELEMING AND WALLS AND THE AND THAT DIFTER FOR THE USUAL TREATMENTS AND Y VARY AND THE AND T

CHURCH 535 535 SQ. FT. | 1 BEDROOM + DEN






FLOORS: 6TH



FLOORS: 7TH - 8TH

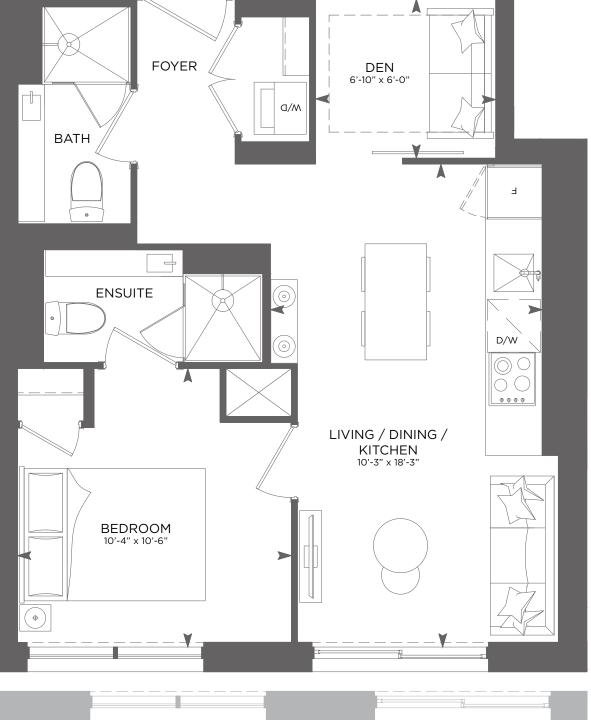


BEDROOM 10'-4" x 10'-6" ⊕

FLOORS: IITH - PH

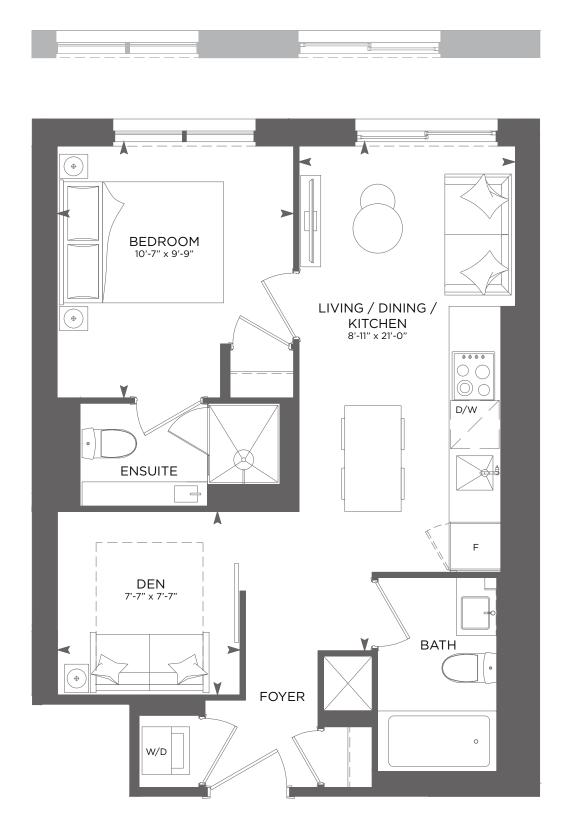



ALL PRICES, FIGURES, SIZES, SPECIFICATIONS AND INFORMATION ARE SUBJECT TO CHANGE WITHOUT NOTICE. E. & O.E. ALL AREAS AND STATED DIMENSIONS ARE APPROXIMATE. ACTUAL USALE FLOOR SPACE, LIVING AREA AND SQUARE FOOTAGE MAY VARY FROM STATED FLOOR AREA. ALL LRICES, FIGURES, SIZES, SPECIFICATIONS AND INFORMATION ARE SUBJECT TO CHANGE WITHOUT NOTICE. E. & O.E. ALL AREAS AND STATED DIMENSIONS ARE APPROXIMATE. ACTUAL USALE FLOOR SPACE, LIVING AREA AND SQUARE FOOTAGE MAY VARY FROM STATED FLOOR AREA. ALL LRICES, SPECIFICATIONS ARE ARTIST'S CONCEPT ONLY. ACTUAL UNIT AND BALCONY AND/OR TERRACE AND/OR TERRACE AND/OR TERRACE AND/OR TERRACE AND/OR TERRACES AND/OR TO TIME STRUCES, SAUGOR PATIO, IF ANY, MAY BE A REVERSE MIRROR IMAGE OF THE PLAN PRESENTED. THE PLAN PRESENTED DOES NOT REPRESENT THE ORIENTATION OF THE ACTUAL UNIT. BALCONIES AND/OR TERRACES AND/OR TOTAIDS, IF ANY, MAY IMPACT THE VIEW/SIGHTLINES FROM THE UNIT. EXTERIOR BUILDOR BUENTS MONTH AND THE ACTUAL UNIT. BALCONIES AND/OR TERRACES AND/OR TOT INITED TO FRIT PATTERNING, MULLION/METAL FARE VISUAL TREATMENTS. THE LOCATION, SIZE AND TYPE OF WINDOWS AND WALLS, WE RELEMING THE TERRING, MULLION/METAL FARE PLACEMENT OR OTHER VISUAL TREATMENTS MAY VARY AND VARE INTENDING FURTION AND WALLS AND THE TERRING, MULLION/METAL FARE PLACEMENT OR OTHER VISUAL TREATMENTS MAY VARY AND VARE AND WALLS, WE RELEMING TO A DIFTER INSULAND TREATMENTS MAY VARY AND VARE AND WALLS, WE RELEMING TO A DIFTER INSULAND TREATMENTS MAY VARY AND VARE AND WALLS, WE RELEMING TO AND WALL AND THE ACTUAL WINDOW AND WALL REAL THEORYS AND THE VISUAL TREATMENTS MAY VARY AND WALLS, WE RELEMING AND WALLS AND THE AND THAT DIFTER FOR THE USUAL TREATMENTS AND Y VARY AND THE AND T




CHURCH 544 544 SQ. FT. | 1 BEDROOM + DEN



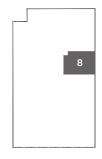




FLOORS: 7TH - 8TH



FLOORS: 9TH - 10TH

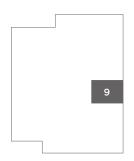


FLOORS: IITH - I7TH 4IST - PH

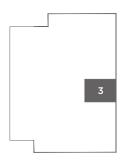
ALL PRICES. FIGURES, SIZES, SPECIFICATIONS AND INFORMATION ARE SUBJECT TO CHANGE WITHOUT NOTICE. E. & O.E. ALL AREAS AND STATED DIMENSIONS ARE APPROXIMATE. ACTUAL USABLE FLOOR SPACE, LIVING AREA AND SOUARE FOOTAGE MAY VARY FROM STATED FLOOR AREA. ALL ILLUSTRATIONS ARE ARTIST'S CONCEPT ONLY. ACTUAL UNIT AND BALCONY AND/OR TERRACE AND/OR TERRACE AND/OR TATED FLOOR AREA. ALL ILLUSTRATIONS ARE ARTIST'S CONCEPT ONLY. ACTUAL UNIT AND BALCONY AND/OR TERRACE AND/OR TERRACE AND/OR TERRACES AND/OR TERRACES AND/OR TERRACES AND/OR TERRACES AND/OR TOTION, IF ANY, MAY IMPACT THE VIEW/SIGHTLINES FROM THE UNIT. EXTERIOR BUILDION ELEMENTS MAY BE VISIBLE FROM WITHIN UNIT, INCLUDING BUT NOT LIMITED TO FRIT PATTERNING, MULLION/METAL FARLE NACES AND/OR TERRACES AND/OR TO TIME OF OF WINDOWS AND AND AUXLES, VIEW/SIGHTLINES FROM THE UNIL EXTERIOR BUILDIONG ELEMENTS MAY BE VISIBLE FROM WITHIN UNIT, INCLUDING BUT NOT LIMITED TO FRIT PATTERNING, MULLION/METAL FARLE NACES AND/OR TO THE VISIAL TEATMENTS. THE LOCATION, SIZE AND TYPE OF WINDOWS AND WALLS, WE REMINST INCLUDING FRIT PATTERNING, MULLION/METAL FARLE PLACEMENT OR OTHE VISIAL TEATMENTS. THAN TO ATTERNING, MULLION/METAL FARLE PLACEMENT OR OTHE VISIAL TEATMENTS AND VARES. WITHOUT NOTICE. ACTUAL WINDOW AND WALL BARLE PLACEMENT OR OTHE VISIAL TEATMENTS. MAY VARY WITHOUT NOTICE. ACTUAL WINDOW AND WALL BARLES FROM THE CONDITIONS SHOWN ON THE PLAN PRESENTED AND MERSING FROM THE UNILING FOR THE UNIT MAY DIFFER FROM THE CONDITIONS SHOWN ON THE PLAN PRESENTED AND AVESULT TO ATTERNING. MULLION/METAL FARLE PLACEMENT OR OTHE VISIAL TEATMENTS MAY VARY FOR STATED FLOED OS NOT INCLUDE ANY FURNITURE ALL RIGHTS RESERVED. UNITS MAY INCLUDE BULKHEADS AND/OR COLUMNS. THE PURCHASE PRICE DOES NOT INCLUDE ANY FURNITURE ALL RIGHTS RESERVED.

CHURCH 558 558SQ. FT. | 1 BEDROOM + DEN

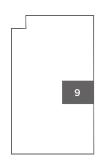





FLOORS: 7TH - 8TH



FLOORS: 9TH - 10TH

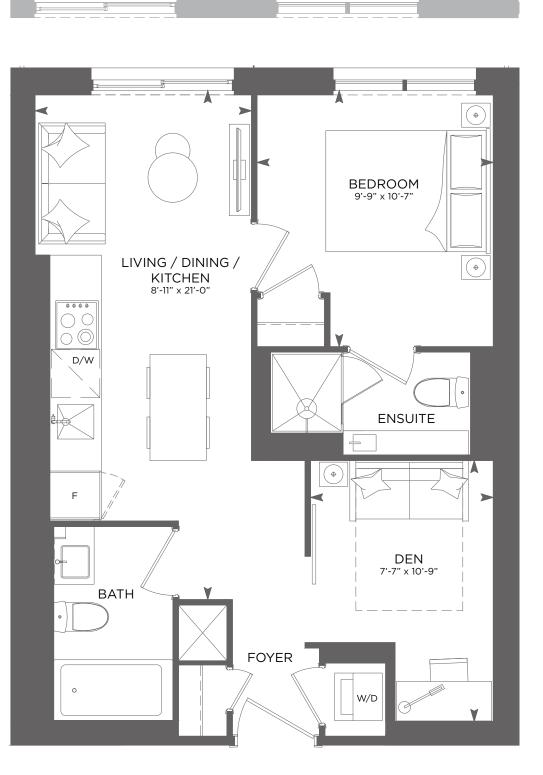


FLOORS: IITH - I7TH 4IST - PH



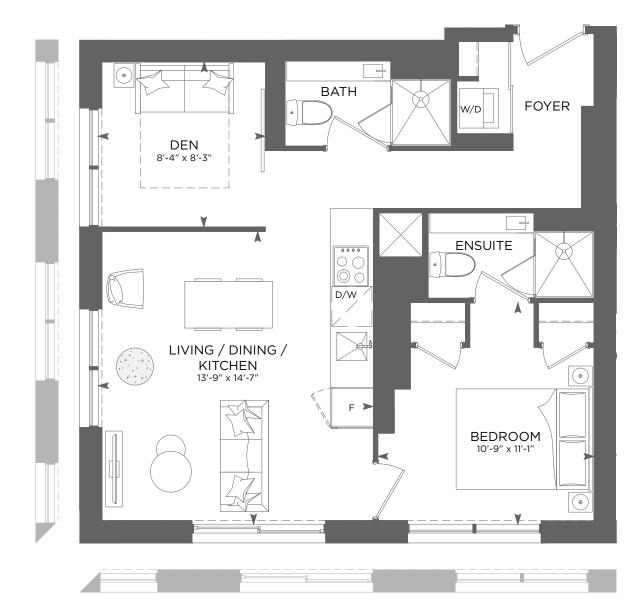
FLOORS: 18TH - 40TH

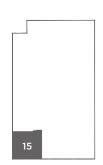




CHURCH 634 634 SQ. FT. | 1 BEDROOM + DEN







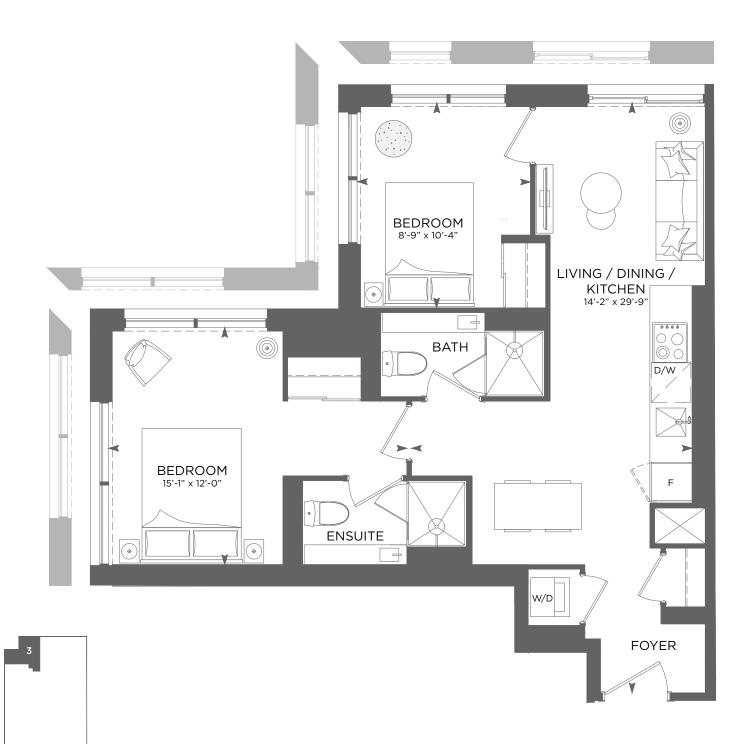
FLOORS: IITH - PH



ALL PRICES. FIGURES, SIZES, SPECIFICATIONS AND INFORMATION ARE SUBJECT TO CHANGE WITHOUT NOTICE. E. & O.E. ALL AREAS AND STATED DIMENSIONS ARE APPROXIMATE. ACTUAL USABLE FLOOR SPACE, LIVING AREA AND SOUARE FOOTAGE MAY VARY FROM STATED FLOOR AREA. ALL INTERD FOOTAGE MAY VARY FROM STATED FLOOR AREA. ALL INTERD FOOTAGE MAY VARY FROM STATED FLOOR AREA. ALL INTERD FOOTAGE MAY VARY FROM STATED FLOOR AREA. ALL INTERD FOOTAGE MAY VARY FROM STATED FLOOR AREA. ALL INTERD FOOTAGE MAY VARY FROM STATED FLOOR AREA. ALL INTERD FOOTAGE MAY VARY FROM STATED FLOOR AREA. ALL INTERD FOOTAGE MAY VARY FROM STATED FLOOR AREA. ALL INTERD FOOTAGE MAY VARY FROM STATED FLOOR AREA. ALL INTERD FOOTAGE MAY VARY FROM STATED FLOOR AREA. ALL INTERD FOOTAGE MAY VARY FROM STATED FLOOR AREA. ALL INTERD FOOTAGE MAY VARY FROM STATED FLOOR AREA. ALL INTERD FOOTAGE MAY VARY FROM STATED FLOOR AREA. ALL INTERD FOOTAGE MAY VARY FROM STATED FLOOR AND ARE ARTIST'S CONCEPT ONLY. ACTUAL UNIT AND FERENCE AND/OR THE ACTUAL UNIT. BALCONIES AND/OR TERRACES AND/OR THE VISUAL THE ATTERNIS, BOULDING FOOTAGE MAY VARY FROM STATED FLOOR AND VARY FROM STATED FLOOR AND VARY FROM STATED FLOOR AND VALLS. Y VARY FROM STATED FLOOR AND VALLS. Y VARY FROM STATED FLOOR AND VALLS AND STATED FROM THE VISUAL THE ATTERNIS, AND THE VISUAL THE ATTERNIS, AND VALLS AND Y VARY FROM STATED FLOOR AND VALLS. Y VARY FROM STATED FLOOR AND VALLS AND STATE

CHURCH 674 674 SQ. FT. | 2 BEDROOM





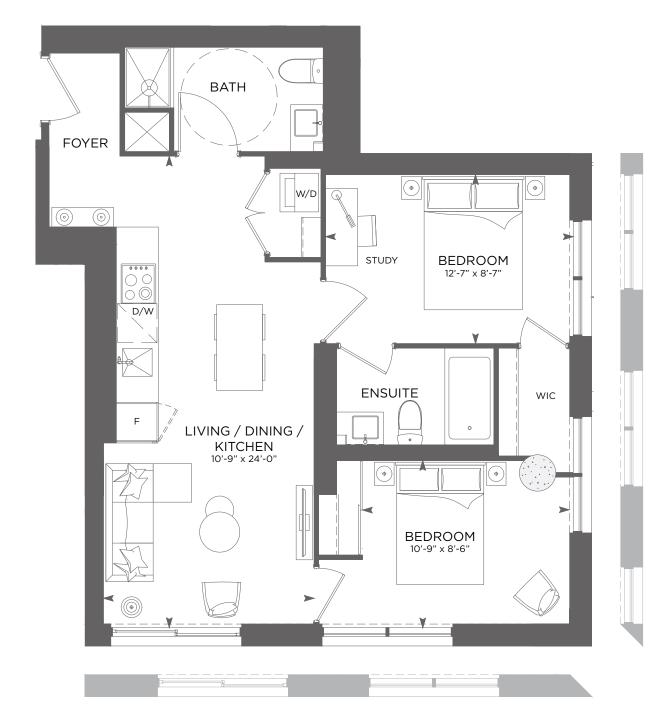
FLOORS: IITH - PH

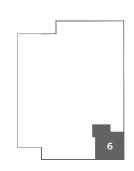


ALL PRICES. FIGURES, SIZES, SPECIFICATIONS AND INFORMATION ARE SUBJECT TO CHANGE WITHOUT NOTICE. E. & O.E. ALL AREAS AND STATED DIMENSIONS ARE APPROXIMATE. ACTUAL USABLE FLOOR SPACE, LIVING AREA AND SQUARE FOOTAGE MAY VARY FROM STATED FLOOR AREA. ALL LISTRATIONS ARE ARPROXIMATE. ACTUAL USABLE FLOOR SPACE, LIVING AREA AND SQUARE FOOTAGE MAY VARY FROM STATED FLOOR AREA. ALL LISTRATIONS ARE ARTIST'S CONCEPT ONLY. ACTUAL UNIT AND BALCONY AND/OR TERRACE AND/OR TERRACE AND/OR TERRACES AND/OR PATIO, IF ANY, MAY BE A REVERSE MIRROR IMAGE OF THE PLAN PRESENTED. THE PLAN PRESENTED DOES NOT REPRESENT THE ORIENTATION OF THE ACTUAL UNIT. BALCONIES AND/OR TERRACES AND/OR TERRACES AND/OR TOTAL INFLOOT OF RIT PATTESNING, MULLION/METAL PARE & LORD SQUARE FOOTAGE MAY VARY FROM STATED FLOOR AREA. ALL SALE ACTUAL UNIT. BALCONIES AND/OR TERRACES AND/OR TERRACES AND/OR TOTAL INFL. THE VOCATION, INFLUENCE OF RIT PATTESNING, MULLION/METAL PARE & LORD SQUARE FOOTAGE MAY INFLUENCE TO CHANGE VIEW, SQUARE FOOTAGE MUSAL TREATMENTS THE VOCATION. STATED FLOOR AND VALLS, WE LEWNST (INCLUDING FUT PATTESNING, MULLION/METAL PARE PLACEMENT OR OTHE VISUAL TREATMENTS AND VARES. WITHOUT NOTEL. ACTUAL WINDOW AND WALL REAL TREATMENTS AND VARES. WITHOUT NOTEL. ACTUAL WINDOW AND WALL REAL TREATMENTS AND VARES. WITHOUT NOTEL. ACTUAL WIND AND WILL REAL TREATMENTS AND VARES. WITHOUT NOTEL. ACTUAL WINDOW AND WALL REAL TREATMENTS AND VARES. WITHOUT NOTEL. ACTUAL WINDOW AND WALL REAL TREATMENTS AND VARES. WITHOUT NOTEL. ACTUAL WINDOW AND WALL REAL TREATMENTS AND VARES. WITHOUT NOTEL. ACTUAL WINDOW AND WALL REAL TREATMENTS AND VARES. WITHOUT NOTEL. ACTUAL WINDOW AND WALL REAL TREATMENTS AND VARES. WITHOUT NOT LIPRACE FOR THE ORDER OF SUNLIDING ELEMENTS MAY VARY FOR AND VARES. WITHOUT NOTION AND WALL REAL TREATMENTS AND VARES. MULDING FOR THE VALUE AND TREATMENTS AND VARES. WITHOUT NOTIONS AND WITHOUT NOTIONS AND VARES. MULDING FOR THE VALUES AND TREATMEN


CHURCH 721 721 SQ. FT. | 2 BEDROOM







FLOORS: 9TH - 10TH



FLOORS: IITH - PH



ALL PRICES. FIGURES, SIZES, SPECIFICATIONS AND INFORMATION ARE SUBJECT TO CHANGE WITHOUT NOTICE. E. & O.E. ALL AREAS AND STATED DIMENSIONS ARE APPROXIMATE. ACTUAL USABLE FLOOR SPACE, LIVING AREA AND SQUARE FOOTAGE MAY VARY FROM STATED FLOOR AREA. ALL LISTRATIONS ARE ARPROXIMATE. ACTUAL USABLE FLOOR SPACE, LIVING AREA AND SQUARE FOOTAGE MAY VARY FROM STATED FLOOR AREA. ALL LISTRATIONS ARE ARTIST'S CONCEPT ONLY. ACTUAL UNIT AND BALCONY AND/OR TERRACE AND/OR TERRACE AND/OR TERRACES AND/OR PATIO, IF ANY, MAY BE A REVERSE MIRROR IMAGE OF THE PLAN PRESENTED. THE PLAN PRESENTED DOES NOT REPRESENT THE ORIENTATION OF THE ACTUAL UNIT. BALCONIES AND/OR TERRACES AND/OR TERRACES AND/OR TOTAL INFLOOT OF RIT PATTESNING, MULLION/METAL PARE & LORD SQUARE FOOTAGE MAY VARY FROM STATED FLOOR AREA. ALL SALE ACTUAL UNIT. BALCONIES AND/OR TERRACES AND/OR TERRACES AND/OR TOTAL INFL. THE VOCATION, INFLUENCE OF RIT PATTESNING, MULLION/METAL PARE & LORD SQUARE FOOTAGE MAY INFLUENCE TO CHANGE VIEW, SQUARE FOOTAGE MUSAL TREATMENTS THE VOCATION. STATED FLOOR AND VALLS, WE LEWNST (INCLUDING FUT PATTESNING, MULLION/METAL PARE PLACEMENT OR OTHE VISUAL TREATMENTS AND VARES. WITHOUT NOTEL. ACTUAL WINDOW AND WALL REAL TREATMENTS AND VARES. WITHOUT NOTEL. ACTUAL WINDOW AND WALL REAL TREATMENTS AND VARES. WITHOUT NOTEL. ACTUAL WIND AND WILL REAL TREATMENTS AND VARES. WITHOUT NOTEL. ACTUAL WINDOW AND WALL REAL TREATMENTS AND VARES. WITHOUT NOTEL. ACTUAL WINDOW AND WALL REAL TREATMENTS AND VARES. WITHOUT NOTEL. ACTUAL WINDOW AND WALL REAL TREATMENTS AND VARES. WITHOUT NOTEL. ACTUAL WINDOW AND WALL REAL TREATMENTS AND VARES. WITHOUT NOTEL. ACTUAL WINDOW AND WALL REAL TREATMENTS AND VARES. WITHOUT NOT LIPRACE FOR THE ORDER OF SUNLIDING ELEMENTS MAY VARY FOR AND VARES. WITHOUT NOTION AND WALL REAL TREATMENTS AND VARES. MULDING FOR THE VALUE AND TREATMENTS AND VARES. WITHOUT NOTIONS AND WITHOUT NOTIONS AND VARES. MULDING FOR THE VALUES AND TREATMEN